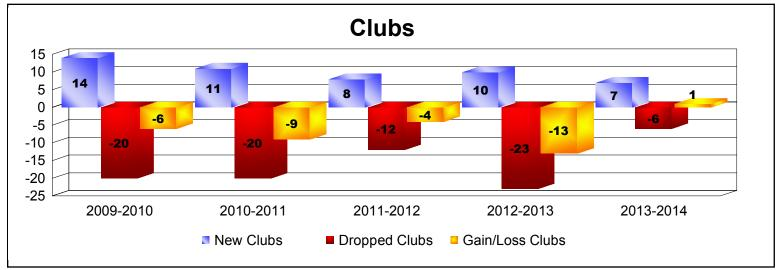
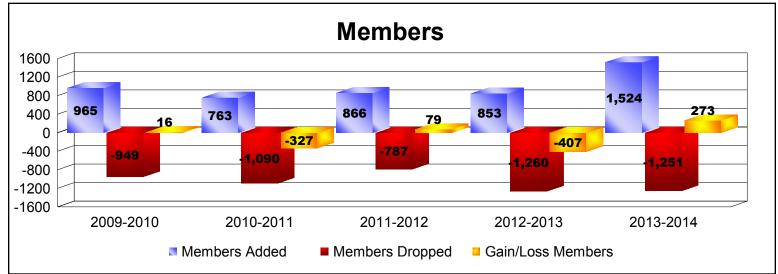
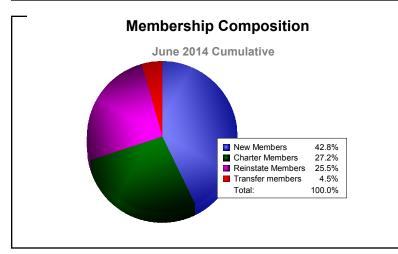
District 321 D

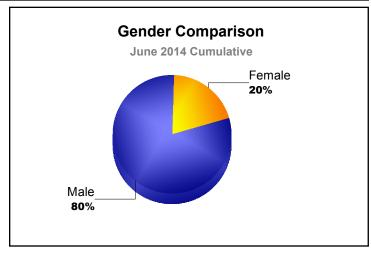
As of June 2014 Cumulative

Year	New Clubs	Dropped Clubs	Gain/ Loss Clubs	New Members	Charter Members	Reinstate Members	Transfer Members	Total Member Added	Total Members Dropped	Gain/ Loss Members
2009-2010	14	-20	-6	621	291	45	8	965	-949	16
2010-2011	11	-20	-9	370	246	132	15	763	-1090	-327
2011-2012	8	-12	-4	548	179	135	4	866	-787	79
2012-2013	10	-23	-13	429	247	145	32	853	-1260	-407
2013-2014	7	-6	1	652	415	388	69	1524	-1251	273
Average	10	-16	-6	524	276	169	26	994	-1067	-73









MBR0065 Page 1 of 1 9/2/2014 12:30:23PM